


PD-LD Inc. offers a variety of standard and custom PIN Photodiodes and APDs is fiber coupled packages. The semiconductors offered are of proven manufacture and design. Our Silicon devices cover the optical spectrum from 400 to 1100nm, InGaAs is optimal from 1100 to 1650nm and Germanium is suitable from 800 to 2100nm. All devices are available in fiber pigtailed co-axial packages or in connector style receptacle packages. Pigtailing

Devices can be pigtailed with any size optical fiber that is compatible with its active area size. Pigtails may range in core size from 3um to 100micron. One meter is the standard length, but any length or connector termination may be specified. Pigtails may be terminated with ST, FC, SC and LC connectors with either PC or APC polish.

## Receptacles

Standard ST, FC and SC housings are available in both panel and board mountable versions. These receptacles can be optimized for use with both single mode and multimode optical fibers.



## **Low Back Reflection Assemblies**

For those applications requiring low optical back reflection, PD-LD offers a series of fiber pigtailed InGaAs detectors. Typically, 55 um or 75 um InGaAs detectors are aligned to angle-polished, radially tuned fiber pig-tails, in order to minimize incident reflected light. With this process, back reflection values from –40 to –50dB maybe specified. Such devices are ideal for CATV, tap monitor and high speed digital applications.

## **Manufacturing**

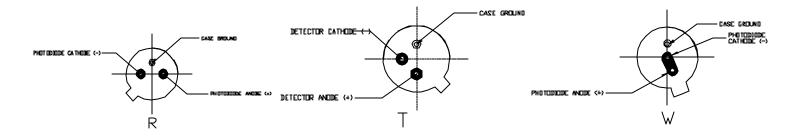
PD-LD Inc. maintains a large inventory of the most popular detector sizes and pinouts. Efficient package designs and manufacturing processes allow PD-LD to rapidly support both small and large volume requirements. Complete 100% testing of all critical parametric device values ensure optimal performance and quality. Not all receptacle packaging styles are represented on this data sheet, so please contact PD-LD for specific needs.

PD-LD Part Number	Active Area (ì m)	Responsivi	ty (A/W) Typ.	Capac Typ.	itance Max	Dark C Typ.	urrent Max	Bandwidth -3dB (GHz)	Pin-Out		
InGaAs (@ 5V bias, 1300nm Laser Source, 25°C. Maximum Input power 10mW)											
PDIND0551FCA-0-0-01	55	0.65	0.8	0.55	0.75	0.4	8.0	3.5	W		
PDINP0755 00A-0-0-01	75	0.8	0.85	0.65	0.75	0.5	0.6	2.0	T		
PDINR075ST71-W-0	75	0.65	0.8	0.65	0.90	0.5	0.8	2.0	R		
PDINT0751SC12-V-0	75	0.65	0.8	0.65	0.90	0.5	0.8	2.0	W		
PDINC1003FCA-0-0-01	100	0.65	0.8	1.15	1.50	0.5	2.0	1.0	W		
PDINV300FC21-M-0	300	0.65	0.8	4.0	10	2.0	10	0.18	W		
Silicon (@10V bias, 850nm Laser Source, 25°C)											
PDSIU500200A -0-0-01	500	0.35	0.45	2.5	-	0.1	1.0	1.5	R		
Germanium APD (@10V bias, 1310 Laser Source, 25°C, 70%typ. Quantum Efficiency, Idark @Multiplication Factor)											
PDGAJ1001FCA-0-0-01	100	0.6	0.7	1.5	2.0	100	150	1.5	G		

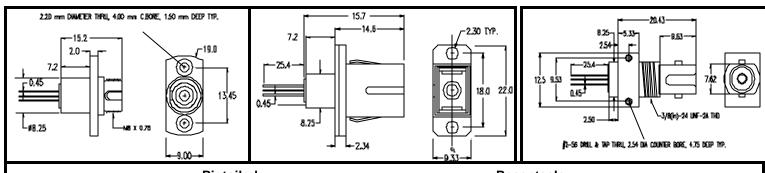
PD-LD Inc. reserves the right to make modifiations to or discontinue products without prior notice.

03-3 PDINXXX Rev.0

## Pinout & Mechanical Dimensions (mm)



PD-LD aligns then secures each TO-Packaged photodiode within a universal alignement sleeve. This assembly may then be incorporated into a connector receptacle assembly (FC, SC, ST, ect) or into a fiber pigtailed assembly. Some examples of housings are listed here, but other packages are available upon request, including board mountable SC and FC styles. The standard pin-out rotation is to have the TO can tab at 1:00 when the assembly is viewed from the rear and the key slot is up (12:00).



Pigtailed Receptacle
P DXXKAAAFCCB-O-V-M PDXXKAAACCCF-O-V

Device Type XX	Device Code K	Active Area AAA	Fiber Size F (i m)	Connector CC Pigtail Only	Receptacle CCC	Bracket B Pigtail Only	Orienta- tion O	Pigtail Length	M
IN=InGaAs PIN	Unique Device	055=55microns	1=9/125/900	FC=FC/PC	FC1=Panel Mount	A=None	TBD	10=10m	
SI= Silicon PIN	codes are assigned by PD-LD	075=75microns	2=50/125/900	FA=FC/APC	FC2=Board Mount	B=102-10112 Panel		03=3m	
SA= Silicon APD	to each detector	100=100microns	3=62.5/125/900	FU=FC/UPC	SC1=Panel Mount	C=102-10181 BdMt		01=1m	
GE=Germanium PIN		300=300microns	4=100/140/900	SC=SC/PC	SC2=Panel or Board Mount	D=102-10198 BdMt		.5=0.5m	
GA=Germanium APD		500=500microns	5=9/125/900 Low Back Reflection -40dB max	SA=SC/APC	ST7=Low Profile	W=Bracket Shipped Separately		.1=0.1m	
			8=7/125/900 Flexcore						
			9=Customer Supplied	ST=ST/PC	ST8=Board/ Panel Mount	X=Customer Supplied			
			Sensor Fiber and other sizes available	00=No Connector	UN1=Universal Bd. Mt.				

Mechanical Drawing for Coaxial Fiber Pigtailed PIN Photodiode Low Back Reflection Model PDINP075500A-0-0-01 Standard Model PDINP075100A-0-0-01

