
Imaging

Telecom



High-Speed InGaAs PIN C30616, C30637, C30617, C30618 InGaAs PIN Photodiodes



Description

These high-speed InGaAs photodiodes are designed for use in OEM fiber-optic communications systems and high-speed receiver applications including trunk line, LAN, fiber-in-the-loop and data communications. Ceramic submount packages are available for easy integration into highspeed SONET, FDDI, datalink receiver modules, or as backfacet power monitors in laser diode modules. Available in hermetic TO-18 packages, fibered packages, or in connectorized receptacle packages with industry standard ST, FC or SC connectors, these photodiodes are designed to function with either single or multimode fibers. Receptacled and fibered packages use a ball-lens TO-18 package to maximize coupling efficiency. All devices are planar passivated and feature proven high reliability mounting and contacting.

An MTTF of $>10^9$ hours (approximately 105 years) at 50°C has been demonstrated to date from standard production samples.

Certified to meet ISO 9001, PerkinElmer Optoelectronics is committed to supplying the highest quality products to our customers . This series of receiver modules comply to MIL-Q-9858A and AQAP-1 quality standards. Process control is maintained through annual requalification of production units and includes extensive electrical, thermal and mechanical stress, as well as an extended life test. Additionally, every wafer lot is individually qualified to meet responsivity, capacitance and dark current specifications. Reliability is demonstrated with an extended high temperature burn-in at 200° C for 168 hours (V^{R} =10V), ensuring an MTTF > 10^7 hours at 50°C (E_A=0.7eV). Finally, all production devices are screened with a 16 hour, 200°C burn-in (V_R = 10V) and tested to meet responsivity, spectral noise and dark current specifications.

Applications

- High-speed communications
- SONET/ATM, FDDI
- Datalinks and LANs

Features

- 50, 75, 100, 350 µm diameters
- High responsivity at 1300 and 1550 nm
- Low capacitance for high bandwidths (to 3.5 GHz)
- Available in various packages



Specifications (at V_R=V_{op} typical), 22° C

PARAMETER	C30616		C30637			Units	
	Min	Тур	Max	Min	Тур	Max	
Operating voltage	1	5	10	1	5	10	V
Breakdown voltage	25	60		25	60		V
Active diameter		50			75		μm
Responsivity at 1300 nm Ceramic (Fig. 1)	0.80	0.90		0.80	0.90		A/W
Responsivity at 1550 nm Ceramic (Fig. 1)	0.85	0.95		0.85	0.95		A/W
Dark current		<1.0	2.0		<1.0	2.0	nA
Spectral noise current (10 kHz, 1.0 Hz)		< 0.02	0.15		< 0.02	0.15	pA/√Hz
Capacitance at $V_R = V_{OP}$ (typ) Ceramic (Fig. 1)		0.35	0.55		0.40	0.60	pF
Rise-and-fall time (10% to 90%)		0.07	0.5		0.07	0.5	ns
Bandwidth (-3 dB, R _L = 50 Ω)	2.5	3.5		2.5	3.5		GHz
Available package types: See corresponding figures.		1			1		

Maximum Ratings

	Min	Тур	Max	Min	Тур	Max	Units
Maximum forward current			10			10	mA
Power dissipation			100			100	mW
Storage temperature	-60		125	-60		125	°C
Operating temperature	-40		125	-40		125	°C

Specifications (at $V_{R}{=}V_{op}$ typical), 22 $^{\circ}$ C

PARAMETER	C30617			C30618			Units
	Min	Тур	Max	Min	Тур	Max	
Operating voltage	1	5	10	1	5	10	V
Breakdown voltage	25	60		25	60		V
Active diameter		100			350		μm
Responsivity at 1300 nm: Ceramic (Fig. 1)/ TO - 18 (Fig. 3)	0.80	0.90		0.80	0.90		A/W
Fiber (Fig. 7)ST, FC, SC Receptacles (Fig. 4, 5 & 6) $^{\mathrm{1}}$	0.65	0.75		0.65	0.75		
Responsivity at 1550 nm : Ceramic (Fig.1)/TO-18 (Fig. 3)	0.85	0.95		0.85	0.95		A/W
Fiber (Fig. 7)/ST, FC, SC Receptacles (Fig. 4, 5 & 6) $^{ m 1}$	0.70	0.80		0.70	0.80		
Dark current		<1.0	2.0		2.0	5.0	nA
Spectral noise current (10 kHz, 1.0 Hz)		< 0.02	0.15		0.02	0.20	pA/√Hz
Capacitance at V _R = V _{OP} (typ) Figures 1,3,4,5,6 & 7		0.6	0.8		4.0	6.0	pF
TO-18 (Fig. 3)		0.8	1.0		4.0	6.0	pF
Rise-and-Fall time (10% to 90%)		0.07	0.5		0.5	1.0	ns
Bandwidth (-3 dB, R _L = 50 Ω)	2.0	3.5			0.75		GHz
Available package types: See corresponding figures	1,3,4,5,6,7		2,4,5,6				

Maximum Ratings

	Min	Тур	Max	Min	Тур	Max	Units
Maximum forward current			10			10	mA
Power dissipation			100			100	mW
Storage temperature ²	-60		125	-60		125	°C
Operating temperature ²	-40		125	-40		125	°C

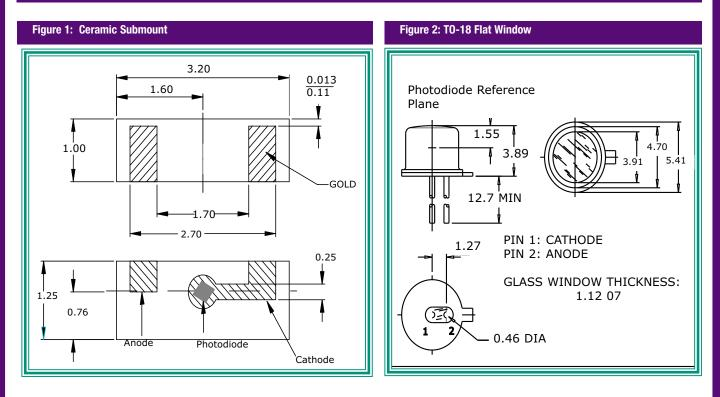
Note 1. Coupled from 62.5 $\mu m,$ 0.28 NA graded index multi-mode fiber using 1300 nm SLED source. Responsivity is 10% higher with 9 μm fiber.

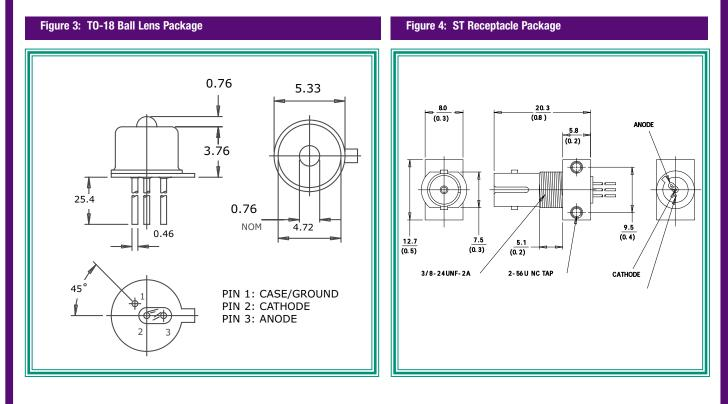
Note 2. Maximum storage and operating temperature for connectorized and fibered devices is +85 $^\circ C$

01-013:150202/3

www.perkinelmer.com/opto

Standard Packages





01-013:150202/4

www.perkinelmer.com/opto

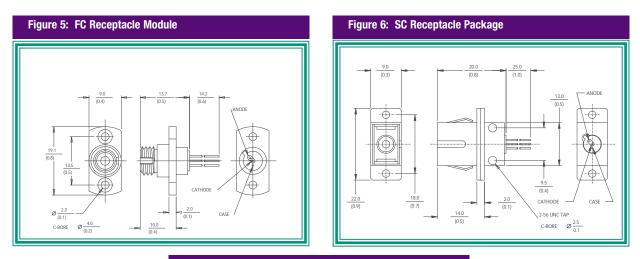


Figure 7: Fibered Detector Module

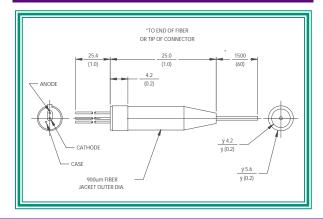
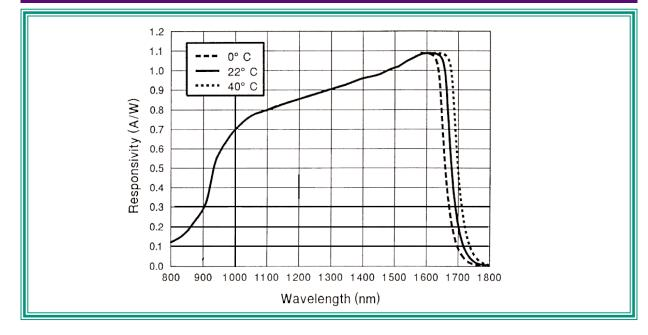


Figure 8: Typical Spectral Responsivity vs. Wavelength. Dotted line shows response in Fig. 2 package (silicon window).



01-013:150202/5

Figure 9: Typical Capacitance vs. Operating Voltage. (Ceramic submount)

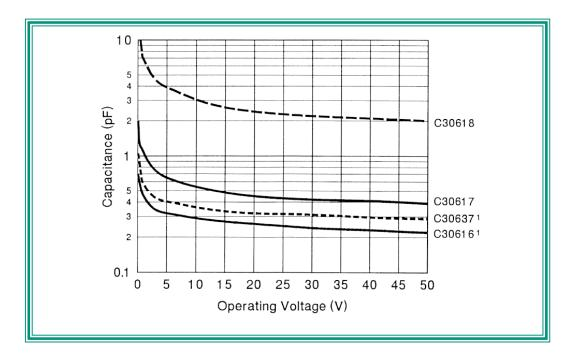
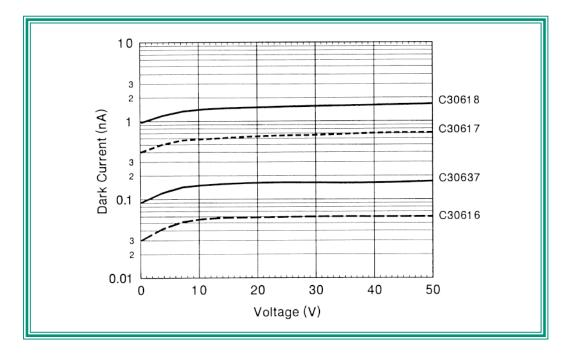


Figure 10: Typical Dark Current vs. Voltage

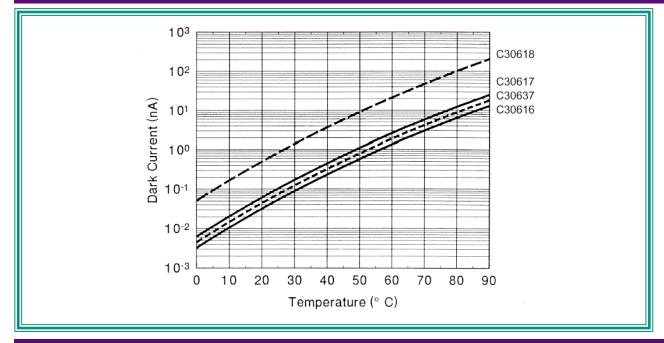


PerkinElmer Optoelectronics reserve the right to change or amend specifications and/or configurations at any time without notice.

01-013:150202/6

www.perkinelmer.com/opto

Figure 11: Typical Dark Current vs. Temperature at $V_{OP} = -5V$.



Ordering Guide

Generic Device Types:

Ceramic Submount C30XXXEMCERL	TO-18 Package C30YYYL	Receptacle Package C30YYYBPP	TO-18 Package with Fiber Pigtail C30617BQC-FF-CC				
Chip Type (XXX) 616 617 637	Chip Type (YYY): 617 618						
Lens Type (∟):	B: Ball Lens (with tl G: Flat Window (wit	he 617 chip <i>only</i>) h the 618 chip <i>only</i>)					
Package Type (PP):	FC: FC Rece SC: SC Rece ST: ST Rece	eptacle					
Fiber Type (core/cla	adding/buffer) (FF):	02:50/125/900 μm 04:62.5/125/900 μm 07: 09/125/900 μm					
Connector Type (CC)):	FC: FC Connector SC: SC Connector ST: ST Connector					
Fiber pigtailed device n	Fiber pigtailed device may be ordered without a connector as C30617BQC-FF						

Canada:

PerkinElmer Optoelectronics 22001 Dumberry Road Vaudreuil, Québec, J7V-8P7 Canada Phone (450) 424-3300 Fax: (514) 693-2210 USA: PerkinElmer Optoelectronics 44370 Christy Street Fremont, CA 94538-3180 Phone: (510) 979-6500 Fax: (510) 687-1152 Europe:

PerkinElmer Optoelectronics GmbH Wenzel-Jaksch-Str.31 65199 Wiesbaden Phone: +49 611 492 534 Fax: +49 611 492 578 Asia: PerkinElmer Optoelectronics 47 Ayer Rajah Crescent #06-12 Singapore 139947 Phone: +65 775 2022 Fax: 65 775 1008



 $\ensuremath{\mathbb{C}}$ 2001 PerkinElmer inc. All rights reserved.

www.perkinelmer.com/opto

01-013:150202/7